

PHYSICIAN ENGAGEMENT STRENGTHS AND CONCERNS

Strengths provides a summary of the items with the strongest performance, while *Concerns* provides a summary of the items with greatest opportunity for improvement. Both pages follow the same format

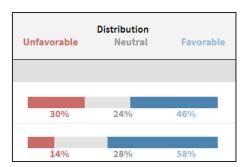
Up to 10 strengths and 10 concerns are displayed as well as information about each item, such as sequence number, item text, domain, and descriptive statistics.






Distribution

The graph for each item shows the distribution of different responses.



Score

Item scores are displayed as a mean score which is the sum of all response options to an item divided by the total number of responses (this will always be within a range from 1 to 5).





Comparison to Benchmarks Fields

These fields display the mean score difference between the benchmarks you chose and the number of individuals who responded to the survey for the group you are viewing.

vs. Nat'l Physician Avg 2021	Responses
+0.16	1,022
+0.12	1,064


Historical Scores and Comparison

If historical data is available these score will be displayed in the column under the appropriate year. The "vs." column shows the difference between the current and historical scores.

2020	♦ vs. 2020
3.27	-0.05
3.67	-0.14

Improvement Planning

Each item has a button with a plus (+) sign on it in the Improvement Planning column. By clicking the plus sign, you'll be taken directly to an improvement plan template for this item.



Search

Located directly above the table to the right, the search feature can be used to search the page for keywords. Simply type any words you'd like to find into the search field.



Export to CSV

The entire page can be exported to CSV by clicking the Export to CSV button, which is directly above the Search field.

Export to CSV